Updated 17 May 2021

# Nykredit Q1/2021 credit update and issuance plan

### Q1/2021 results - highlights

- Pre-tax profit of DKK 2.9bn significantly higher than expected.
- Higher profit driven by higher income, significantly lower impairment provisions and positive value adjustments on legacy derivatives.
- Full year profit guidance raised by DKK 1.25bn to DKK 7.25 - 7.75bn.
- Asset quality remained strong reflected in impairment charges of less than 1 bps or DKK 91m.
- Virtually no actual loan losses related to covid-19.
- Strong capitalisation with CET1 ratio of 20.0%.

| Results Q1/2021<br>DKKm | Nykredit<br>Group | Of which<br>Nykredit<br>Bank |
|-------------------------|-------------------|------------------------------|
| Income                  | 4,223             | 1,351                        |
| Costs                   | 1,448             | 687                          |
| Impairment charges      | 91                | (12)                         |
| Business profit         | 2,684             | 676                          |
| Legacy derivatives      | 237               | 237                          |
| Profit before tax       | 2,920             | 913                          |

# Key figures end-Q1/2021

| Total assets           | 1,660,983 |
|------------------------|-----------|
| REA                    | 403,574   |
| CET1 ratio             | 20.0%     |
| Total capital ratio    | 22.9%     |
| Cost:income ratio      | 34.3%     |
| Impairment ratio (bps) | 0         |
| ROE pa                 | 10.9%     |
| ROAC* pa               | 14.5%     |

<sup>\*</sup>Based on a CET1 ratio of 16%.

### Asset quality and covid-19 impact

95% of Nykredit's lending consists of mortgage loans secured on real estate, and the remaining 5% is bank loans.

Loan growth in both mortgage and bank lending continued in Q1/2021. Arrears and other credit metrics remained very benign and impairment provisions dropped to less than 1 bps. Write-offs continued to be at a very low level.

Nykredit has made total impairment provisions of DKK 2.1bn or 14 bps for potential loan losses in relation to covid-19. Virtually no actual loan losses related to covid-19 had been recorded. Approx 8% of Nykredit's loan portfolio is considered to

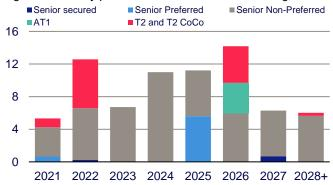
be at high risk of impact from the pandemic. Approx 94% of lending to these sectors is secured by mortgages on real estate.

### Issuance schedule

The Nykredit Group must meet a requirement of holding at least 8% of TLOF in a bail-inable format by end-2021. This requirement is forecast to amount to approx. DKK 150bn by end-2021 which is in line with the current stock of bail-inable liabilities.

Nykredit expects to issue DKK 0-5bn of bail-inable instruments during the remainder of 2021.

Figure 1: Maturity profile of non-covered bond funding, DKKbn



### **Commercial Paper**

Nykredit Bank issues ECPs on a daily basis in all major currencies and with maturities between of 1 and 12 months. At end-Q1/2021, the Bank's outstanding amount of ECPs was DKK 1.8bn.

### **ESG**

Nykredit has integrated sustainability in its overall strategy. We have launched several green products and services for our customers in 2020, including loans to finance electric and hybrid cars and energy renovation of homes. Our Green Bond Framework has been broadened to allow funding of assets other than mortgage loans.



# **About Nykredit**

Nykredit is Denmark's largest credit provider, offering costumers full-service banking solutions with a predominant focus on prime mortgage lending.

Due to its status as the leading mortgage lender with a market share of 44% of total Danish mortgage lending, Nykredit is a Danish Other Systemically Important Institution (O-SII). By law, all mortgage lending must be funded by issuance of covered bonds, and Nykredit is Europe's largest issuer of covered bonds backed by mortgages. At end-Q1/2021 the Nykredit Group had an outstanding amount of covered bonds of DKK 1,363bn.

Covered bonds are issued on a daily basis to fund mortgage lending. The bonds are sold via a group of primary dealers in Denmark, including Nykredit Markets.

The Nykredit Group offers a wide range of other banking services via Nykredit Bank. The Bank offers asset management services and activities relating to debt capital markets and fixed income products.

### **Group structure**

**Credit ratings** 

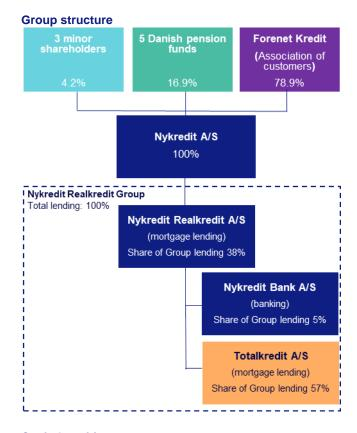
Nykredit is a financial mutual, and 79% of the Group is owned by Forenet Kredit, an association of customers. 17% of the Group is owned by a group of five Danish pension funds, while the remaining 4% is owned by other shareholders.

Nykredit Realkredit, a mortgage lender, is the operational parent company. Nykredit Realkredit is the issuer of covered bonds as well as other debt and capital instruments. Commercial paper is issued by Nykredit Bank.

Nykredit Bank is a core subsidiary of Nykredit Realkredit, and the credit ratings of Nykredit Bank are therefore aligned with the ratings of its parent.

Long term

| S&P Global           | A+    | A-1        |
|----------------------|-------|------------|
| <b>Fitch</b> Ratings | Α     | F1         |
| ESG ratings          | Score | Range      |
| MSCI 🌐               | Α     | AAA to CCC |
| SUSTAINALYTICS       | 16.4  | 0 to 100   |
| CDP                  | A-    | A+ to D-   |

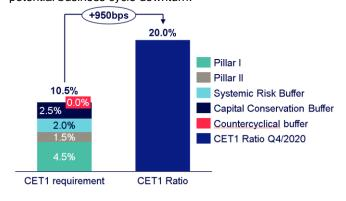


## **Capital position**

The CET1 ratio amounts to 20.0% at end-Q1/2021, which is some 400 bps above Nykredit's capital policy target.

In March 2021 Nykredit paid dividends for 2020 equal to 40% of net profits.

Nykredit has already reserved CET1 capital for Basel IV and a potential business cycle downturn.



### Disclaimer

# More information

Q1 Interim Report 2021 can be found <a href="here">here</a>, and the latest investor presentation is available <a href="here">here</a>.

**Short term** 

Morten Bækmand Nielsen Head of Investor Relations Hanne Søgaard Foss Investor Relations Manager Joachim Borg Hjalager Investor Relations Manager

Tel. +45 44 55 15 21

Tel. +45 44 55 12 36

Tel. +45 44 55 15 02

Investor\_relations@nykredit.dk

www.nykredit.com/ir

The information in this material (hereinafter the "Information") has been compiled by Nykredit Realkredit A/S (hereinafter "Nykredit") for informational purposes only. The Information is primarily based on information accessible to the public.

The Information is believed to be reliable. However, Nykredit does not guarantee the timeliness, sequence, accuracy, correctness, adequacy, or completeness of the Information or opinions contained therein, nor does Nykredit make any representations or warranties of any kind, whether express or implied. Further, labelling certain securities as "Green Bonds" does not, directly or indirectly imply any representation or warranty of any kind that these securities will satisfy the expectation or perception of any third party, as to what a "Green Bond"-label entails, neither at issuance or in future.

The Information does not constitute an offer to sell or the solicitation of an offer to buy any securities mentioned in the Information.

Nykredit makes no representation or warranties and gives no advice concerning the appropriate legal treatment, regulatory treatment, accounting treatment or possible tax consequences in connection with an investment in securities mentioned in the Information. Before proceeding with any such investment investors should determine, without reliance upon Nykredit, the economic risk and merits, as well as the legal, tax, regulatory and accounting characteristics and consequences, of such an investment and that investors are able to assume these risks. Investors should conduct their own analysis, using such assumptions as they deem appropriate in making an investment decision. Nykredit does not accept any liability for any loss, howsoever arising, directly or indirectly from the issue of the Information or its contents including transactions made based on information therein.

The Information contains certain tables and other statistical analyses (the "Statistical Information") which have been prepared in reliance upon information accessible to the public. Numerous assumptions were used in preparing the Statistical Information, which may not be reflected herein. As such, no assurance can be given as to the Statistical Information's accuracy, appropriateness or completeness in any particular context, nor as to whether the Statistical Information and or the assumptions upon which they are based reflect present market conditions or future market performance. The Statistical Information should not be construed as either projections or predictions or as legal, tax, financial or accounting advice. Calculations and presentations are based on ordinary econometric and financial tools and methods as well as publicly available sources.

Assessments and recommendations, if any, made in the Information may involve substantial risks. Such risks, including a sensitivity analysis based on relevant assumptions, have been described in the Information.

Nykredit and/or other companies of the Nykredit Group are financial institutions and banks that trade in securities. Any company in the Nykredit Group may buy, sell or hold positions in the securities mentioned in the Information, just as these companies may be involved in activities involving companies mentioned herein.

The Information is being directed at you solely in your capacity as a relevant person for your information and may not be reproduced or redistributed or passed on to any other person or published in whole or in part, for any purpose, without the prior written consent of Nykredit. Relevant persons are persons who have professional experience in matters relating to investments in securities mentioned in the Information and to whom the Information may be lawfully communicated.

The Information may not be acted on or relied on by persons who are not relevant persons.